BATH/ CO/



Melamine Finish.

Melamine is a durable and easy care low pressure laminate surface. Stylish and affordable, it comes in a variety of wood look finishes. Melamine is a popular choice for bathroom and laundry furniture.



Timber Finish.

When a natural timber finish is desired, we believe in the authenticity that only real timber can provide. Bonded to a moistureresistant MDF, stained and sealed. all display a natural variation of colour and grain, creating the recognisable warmth and character of a natural product.



Superior Paint Finish.

The Bath Co flawless cabinetry finish is achieved through our high-tech paint layering process, every panel is painted and heated at least five times. Five times harder than lacquer painted surfaces, it is the only process of its kind in Australasia and comes with a five-year warranty. Pick a Colour.Our custom colour service gives the option to have nearly any painted colour finish. A great idea for people wanting something more dynamic in their bathroom or laundry area.



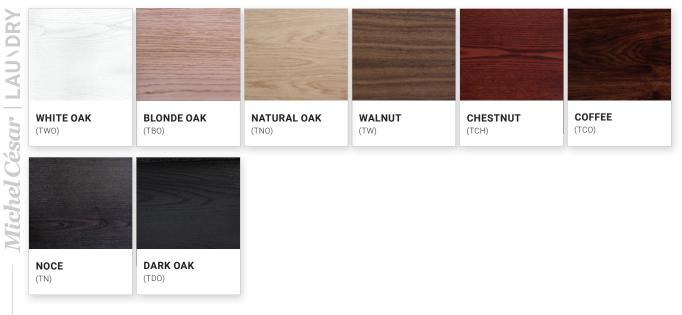
Made in New Zealand.



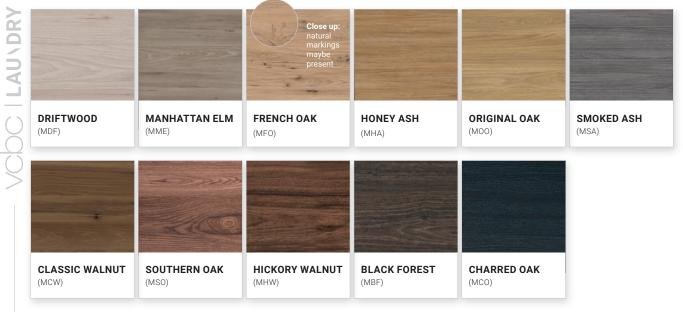
BATH/ CO/

See finishes insitu over page/

TIMBER VENEER FINISHES /



MELAMINE FINISHES /



Bath Co cannot guarantee colour accuracy of finishes represented in digital and printed marketing material. The most accurate representation is viewing samples from our showroom or stockists.



AUCKLAND / 4-8 Ace Place, Kingsland 09 309 9109 CHRISTCHURCH / 86 Wigram Road, Wigram 03 343 0969 / BATHCO.CO.NZ

Bath Co cannot guarantee colour accuracy of finishes represented in digital and printed marketing material. The most accurate representation is viewing samples from our showroom or stockists.



Close up: natural markings maybe present

BATH/ CO/

MELAMINE FINISHES /

FRENCH OAK (MFO) Melamine

BATH/CO/





BATH/ CO/ MELAMINE FINISHES /

SMOKED ASH (MSA) Melamine

BATH/CO/







BATH/ CO/ MELAMINE FINISHES /

BLACK FOREST (MBF)

BATH/CO/

















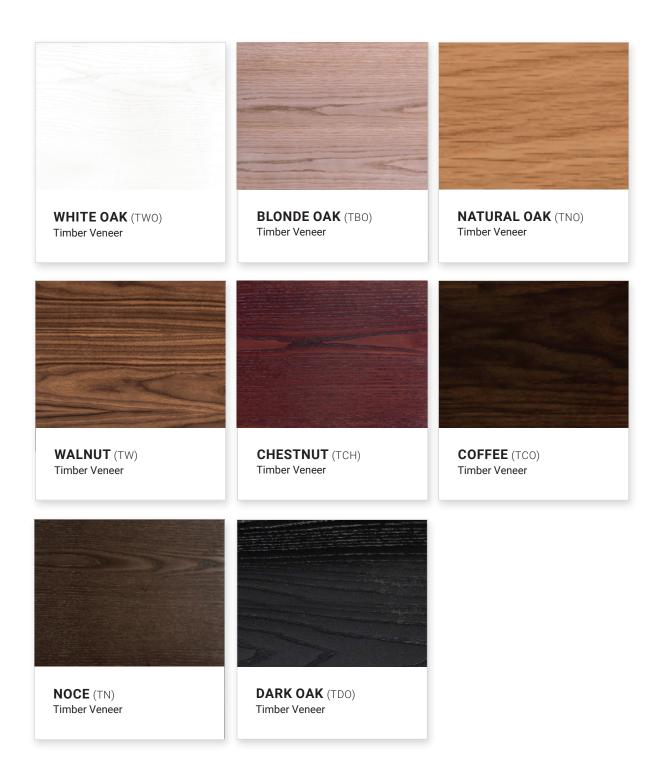






BATH/ CO/

TIMBER VENEER FINISHES /



BATH/ CO/		
MELAMINE FINISHES /	DRIFTWOOD (MDF) Melamine	MANHATTAN ELM (MME) Melamine
Close up: natural markings may be present CIOSE up: natural markings may be present CIOSE up: natural markings may be present	HONEY ASH (MHA) Melamine	ORIGINAL OAK (MOO) Melamine
SMOKED ASH (MSA) Melamine	CLASSIC WALNUT (MCW) Melamine	A SOUTHERN OAK (MSO) Melamine
	BLACK FOREST (MBF) Melamine	CHARRED OAK (MCO) Melamine