



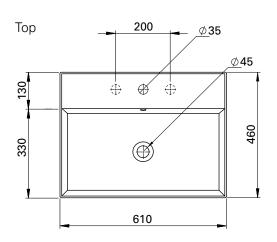
TW61D2WHTL / TW61D2WHTTL

**PRODUCT CODE** 

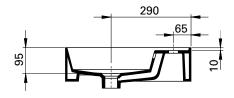
## DESCRIPTION

Twenty 610 Wall Hung, 2 Drawer, White / Timber Veneer, Total Bowl

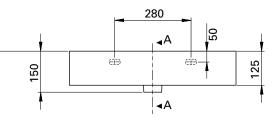
## TECHNICAL DRAWINGS



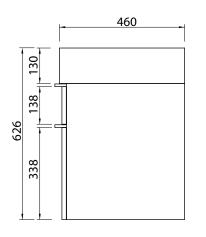
Section AA: Side of Basin



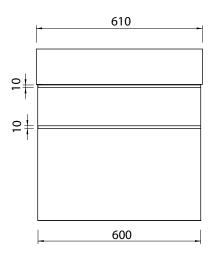




Side



Front



## NOTES

Waste cut out in top drawer only. Drawing indicates the technical measurement only and is not a reflection of how the unit will look. Sizes nominal only. All drawings in millimeters. Drawings not to scale.



BATHCO.CO.NZ info@smail.co.nz May 2019 **CHRISTCHURCH** 86 Wigram Road, Wigram +64 3 343 0969

AUCKLAND 4-8 Ace Place, Kingsland +64 9 309 9109