# SOHO /



### **DESCRIPTION**

Soho 710, 2 Drawer Wall-Hung Vanity

#### **PRODUCT CODE**

SO71D2WHSS/SO71D2WHSSCC



Dimensions W 710  $\times$  H 610  $\times$  D 465 (mm)

Finishes Matte White or Matte Custom Colour Paint.

Top White Kordura (Matte)

Basin Choice of Basin

Handle Choice of Aspect or Arc Handle

Origin New Zealand made cabinetry.

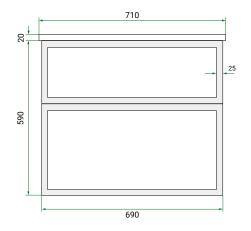
Features • Shaker drawer front design.

- 2 Drawers with soft-close & Aspect or Arc Handle.
- Ceramic top with gently sloping intergrated basin
- $\bullet$  The paint used on our products is polyurethane or

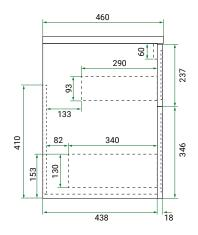
UV based.

## **TECHNICAL DRAWINGS**


#### Front



#### Side



## **Top Down**



#### **NOTES**

\*Additional Cost. Accessories not included. Drawing indicates the technical measurement only and is not a reflection of how the product will look. Sizes are nominal only. All drawings in millimeters. Drawings not to scale. May 2025.