/FLOATING SHELVES/



DESCRIPTION

Floating Shelves, 300mm, White / Timber Veneer

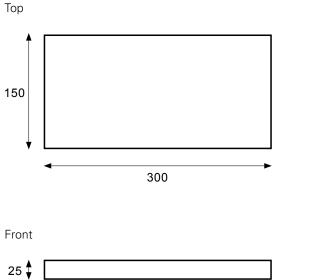
PRODUCT CODE

S30 / S30T

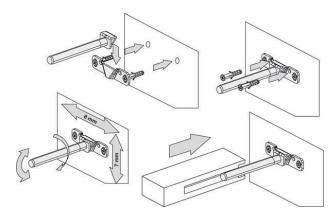
FEATURES

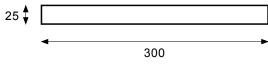
- Dimensions W300 x H25 x D150
- Available painted White or in Timber Veneer.*
- The paint used on our products is polyurethane or UV based. Our high-tech process means each panel is painted and heated at least five times, then assembled into the units with a surface that feels silken to the touch.
- Timber veneer finishes are 100% natural, so each have variations in grain and colour, Satin or Gloss finish (Gloss finish 20% surcharge). All come stained and sealed with a protective UV finish.

TECHNICAL DRAWINGS



Fixing Mechanism





NOTES

*Non-stock item. Sizes approximate. All drawings in millimeters. Drawing indicates the technical measurement only and is not a reflection of how the product will look.



BATHCO.CO.NZ info@smail.co.nz August 2018 **CHRISTCHURCH** 86 Wigram Road, Wigram +64 3 343 0969

AUCKLAND 4-8 Ace Place, Kingsland +64 9 309 9109