Rest

DESCRIPTION

Rest Rimless Wall-Faced Toilet Suite with In-Wall Cistern



PRODUCT CODE REST-140

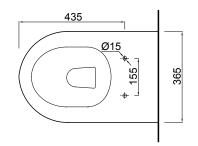


FEATURES

- Dimensions W365 x H450 x D565 mm
- Toilet suite includes soft close seat and lid, in-wall cistern and dual-flush plate. Floor-fix screw and elbow also included.
- Space saving. Easy clean rimless design.
- Vitreous china with glazed box rim and trap.
- Removable soft close seat with stainless steel hinges.
- Pair with our round or rectangle flush plates, available in White, Chrome High Gloss, Chrome Matt, or Black.
- In-wall cistern comes with adjustable flush valve.
- 6/3 litre flush distribution. 3 Star WELS rating.
- P-Trap pan.

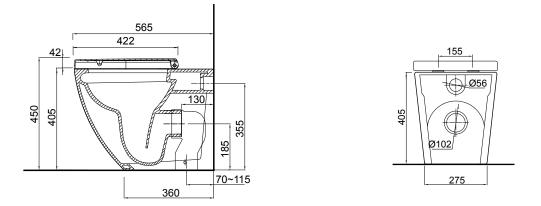
TECHNICAL DRAWINGS

Тор



Side Section

Back



NOTES

Drawing indicates the technical measurement only and is not a reflection of how the product will look. Sizes nominal only. Drawings in millimeters, not to scale. August 2019.

AUCKLAND / 4-8 Ace Place, Kingsland 09 309 9109 CHRISTCHURCH / 86 Wigram Road, Wigram 03 343 0969 / BATHCO.CO.NZ

In-Wall Cistern

DESCRIPTION

In-Wall Cistern

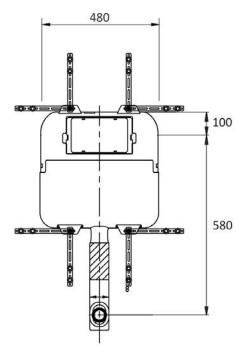
PRODUCT CODE 3D1.1005

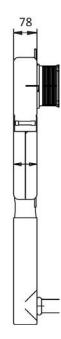


FEATURES

- Dimensions W480 x H735 x D78 mm
- In-wall cistern for floor-standing toilets.
- Comes with adjustable dual flush valve, fit into 90mm walls.
- Pair with our round or rectangle flush plates, available in White, Chrome High Gloss, Chrome Matt, or Black (sold separately).
- 4 Star WELS rating.

TECHNICAL DRAWINGS





NOTES

Drawing indicates the technical measurement only and is not a reflection of how the product will look. Sizes nominal only. Drawings in millimeters, not to scale. August 2019.

Flush Plates

DESCRIPTION

Round Flush Plates, White / Chrome High Gloss / Chrome Matte / Black



FEATURES

- Dimensions W236 x H152 x D8 mm
- Round flush plates for in-wall cisterns

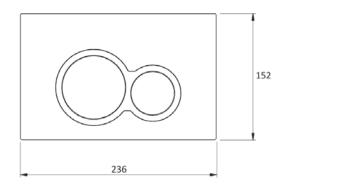
FINISHES All finishes have Chrome Gloss Button Trim

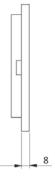
- White Gloss (3D1.1106)
- Chrome Gloss* (3D1.1010)
- Chrome Matte* (3D1.1008)
- Black Matte* (K5130-23)

PRODUCT CODE 3D1.1106 / 3D1.1010 3D1.1008 / K5130-23



TECHNICAL DRAWINGS





NOTES

*Additional cost. Drawing indicates the technical measurement only and is not a reflection of how the product will look. Sizes nominal only. Drawings in millimeters, not to scale. August 2023.

Flush Plates

DESCRIPTION

Rectangle Flush Plates, White / Chrome High Gloss / Chrome Matte / Black



FEATURES

- Dimensions W236 x H152 x D8 mm
- · Rectangle flush plates for in-wall cisterns

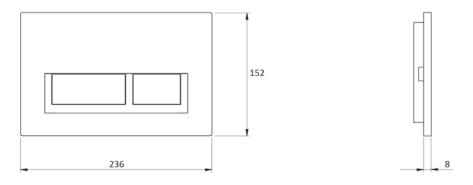
FINISHES All finishes have Chrome Gloss Button Trim

- White Gloss (3D1.1009)
- Chrome Gloss* (3D1.1010)
- Chrome Matte* (3D1.1011)
- Black Matte* (K5131-23)

PRODUCT CODE 3D1.1009/3D1.1010 3D1.1011/K5131-23



TECHNICAL DRAWINGS



NOTES

*Additional cost. Drawing indicates the technical measurement only and is not a reflection of how the product will look. Sizes nominal only. Drawings in millimeters, not to scale. August 2023.