MOODE /

Michel César

DESCRIPTION

Moode 750 Wall Hung Vanity - 1 Drawer, White / Timber Veneer

PRODUCT CODE MD75D / MD75DTA




FEATURES

- Dimensions W 750 x H 400 x D 500mm
- Available painted White (Gloss), in Timber Veneer,* or Custom Colour paint.*^
- The paint used on our products is polyurethane or UV based.
- Timber veneer finishes are 100% natural, so each has variations in grain and colour. All come stained and sealed with a protective UV finish.
- Kordura tops** are a standard (25mm) thickness.
- Soft-close drawers. NZ-made cabinetry.
- Pair with our one of our Undermount, Semi-Recessed or Counter Top basins.

PAINT / TIMBER VENEER* FINISHES

	1 100		619	*					
White Paint	White Oak	Blonde Oak	Natural Oak	Walnut	Chestnut	Coffee	Noce	Dark Oak	Custom Paint (Gloss/Matte)*^

KORDURA TOP FINISHES**



TECHNICAL DRAWINGS

See reverse.

NOTES

•*Non-stock item. •*Additional cost applies for Custom paint colour • 50/50 Custom paint colour/Timber Veneer only available on 1500 + 1800 vanities (side-byside). For basin options refer to the Michel César catalogue • Inset and Glory Undermount basins not available with 600 Vanities • 1500 + 1800mm vanities with single bowls must be offset left or right.

****KORDURA TOPS** • **Additional cost** applies for coloured Kordura tops (excludes White). • Tapholes do not come pre-drilled – this is the responsibility of the installer, and can be cut with a hole saw, jigsaw or router. October 2022.

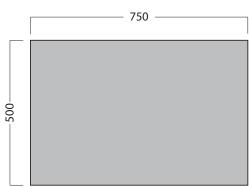
MOODE /

DESCRIPTION

Moode 750 Wall Hung Vanity - 1 Drawer, White / Timber Veneer

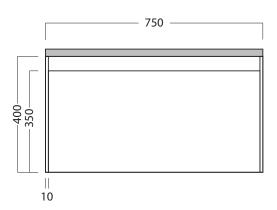
TECHNICAL DRAWINGS

Тор

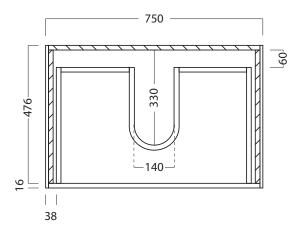


Side Section

Front

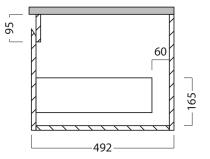


Top Section of Drawer



NOTES

Drawing indicates the technical measurement only and is not a reflection of how the unit will look. Sizes are nominal only. All drawings in millimeters. Drawings not to scale.





Standard (S) - 25mm

PRODUCT CODE MD75D / MD75DTA