Michel César

DESCRIPTION

PRODUCT CODE MD60D2 / MD60D2TA

Moode 600 Wall Hung Vanity - 2 Drawers, Top/Bottom, White / Timber Veneer





- The paint used on our products is polyurethane or UV based.
- Timber veneer finishes are 100% natural, so each has variations in grain and colour. All come stained and sealed with a protective UV finish.
- · Kordura tops** are a standard (25mm) thickness.
- · Soft-close drawers. NZ-made cabinetry.
- · Pair with our one of our Undermount, Semi-Recessed or Counter Top basins.

PAINT / TIMBER VENEER* FINISHES



KORDURA TOP FINISHES**



TECHNICAL DRAWINGS

See reverse.

NOTES

- *Non-stock item. ^Additional cost applies for Custom paint colour 50/50 Custom paint colour/Timber Veneer only available on 1500 + 1800 vanities (side-by-side). For basin options refer to the Michel César catalogue Inset and Glory Undermount basins not available with 600 Vanities 1500 + 1800mm vanities with single bowls must be offset left or right.
- **KORDURA TOPS Additional cost applies for coloured Kordura tops (excludes White). Tapholes do not come pre-drilled this is the responsibility of the installer, and can be cut with a hole saw, jigsaw or router. October 2022.

Michel César

DESCRIPTION

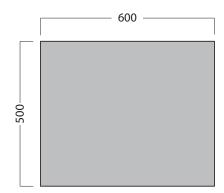
PRODUCT CODE

MD60D2 / MD60D2TA

Moode 600 Wall Hung Vanity - 2 Drawers, Top/Bottom, White / Timber Veneer

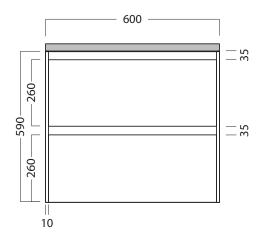
TECHNICAL DRAWINGS

Top

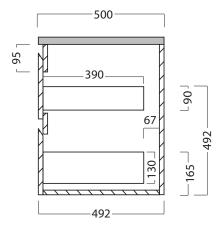


Standard (S) - 25mm

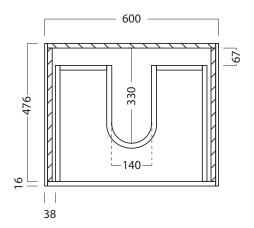
Front



Side Section



Top Section of Drawer



NOTES