Michel César

DESCRIPTION

PRODUCT CODE

Moode 1500 Wall Hung Vanity - 2 Drawers, Side/Side, White / Timber Veneer

MD150D2 / MD150D2TA



FEATURES

- Dimensions W 1480 x H 400 x D 500mm
- Available painted White (Gloss), in Timber Veneer,* or Custom Colour paint.*^
- The paint used on our products is polyurethane or UV based.
- Timber veneer finishes are 100% natural, so each has variations in grain and colour. All come stained and sealed with a protective UV finish.
- · Kordura tops** are a standard (25mm) thickness.
- · Soft-close drawers. NZ-made cabinetry.
- · Pair with our one of our Undermount, Semi-Recessed or Counter Top basins.

PAINT / TIMBER VENEER* FINISHES

















Noce





White Paint

White Oak

Blonde Oak

Natural Oak

Walnut

(

Chestnut Coffee

Dark Oak

Custom Paint (Gloss/Matte)*^

KORDURA TOP FINISHES**



White



Marble



Crystal



Ariston







Peak Stone

Akashi Grey

Black Granite

TECHNICAL DRAWINGS

See reverse.

NOTES

^{•*}Non-stock item. • ^Additional cost applies for Custom paint colour • 50/50 Custom paint colour/Timber Veneer only available on 1500 + 1800 vanities (side-by-side). For basin options refer to the Michel César catalogue • Inset and Glory Undermount basins not available with 600 Vanities • 1500 + 1800mm vanities with single bowls must be offset left or right.

^{**}KORDURA TOPS • Additional cost applies for coloured Kordura tops (excludes White). • Tapholes do not come pre-drilled – this is the responsibility of the installer, and can be cut with a hole saw, jigsaw or router. October 2022.

DESCRIPTION

PRODUCT CODE

Moode 1500 Wall Hung Vanity - 2 Drawers, Side/Side, White / Timber Veneer

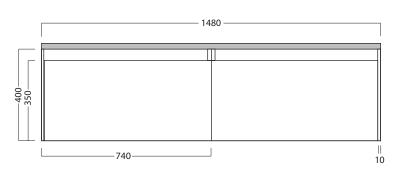
MD150D2 / MD150D2TA

TECHNICAL DRAWINGS

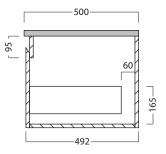
Top



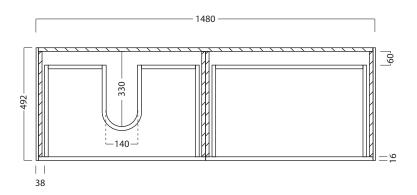
Front



Side Section



Top Section of Drawer



NOTES