Mirror Unit

DESCRIPTION

Mirror Unit 900 – 3 Doors, 6 Glass Shelves, White / Melamine



PRODUCT CODE


M901 / M901M



FEATURES

- Dimensions W 880mm x H 750mm x D 120mm
- Available in White or Melamine* finishes.
- White Paint The paint used on our products is polyurethane or UV based. It is five times harder and more durable than lacquer finishes.
- Melamine Stunning timber effect finishes. Our wood grain melamine is a low-pressure laminate, made to be elegant, durable and low-maintenance.
- Reversible doors.
- NZ-made cabinetry.
- Lighting options are also available with an additional cost.

PAINT / MELAMINE FINISHES*



NOTES

Please see reverse for technical drawings.

*Non-stock item. ^15% surcharge applies for custom paint colour, 25% for metallic and black gloss.

MICHEL CÉSAR VCBC BURLINGTON LAUNDRY

/ WHERE BATHROOMS & LAUNDRIES COME TOGETHER BEAUTIFULLY /

info@smail.co.nz bathco.co.nz 4-8 Ace Place Kingsland Auckland 1021 New Zealand P +64 9 309 9109 F +64 9 309 9343 86 Wigram Road P.O. Box 8644 Christchurch 8025 New Zealand

P +64 3 343 0969 F +64 3 343 0967



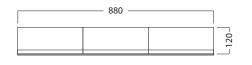
Mirror Unit

DESCRIPTION

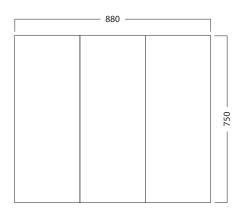
Mirror Unit 900 - 3 Doors, 6 Glass Shelves, White / Melamine

TECHNICAL DRAWINGS

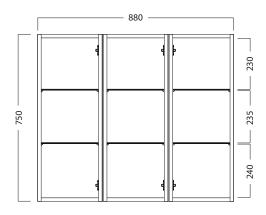
Тор



Front



Top Section of Drawer



NOTES

Drawing indicates the technical measurement only and is not a reflection of how the unit will look. Sizes are nominal only. All drawings in millimeters. Drawings not to scale.



PRODUCT CODE M901 / M901M



Back



