600 HOROI CABINET

LAUNDRY

DESCRIPTION

600 Laundry Cabinet, Horoi Stainless Steel Top, 2 Drawers, Timber Veneer

PRODUCT CODE LUS60ST

FEATURES

- Dimensions W 600mm x H 920mm x D 600mm
- Available in White, Timber Veneer, or your choice of paint colour^ (surcharge applies).
- Unit comes with a tub, cabinet, soft-close drawers and semi handle.
- Our Timber Veneer finishes are 100% natural, so each have variations in grain and colour. All come stained and sealed with a protective UV finish.

PAINT / TIMBER VENEER FINISHES*



White Oak

Walnut

Custom Paint Colour^

NOTES

^15% surcharge applies for custom paint colour, 25% for metallic and black gloss. Tapholes do not come predrilled this is the responsibility of the installer, and can be cut with a hole saw. See reverse page for technical drawings.



BATHCO.CO.NZ info@smail.co.nz Feb 2019

CHRISTCHURCH 86 Wigram Road, Wigram +64 3 343 0969

AUCKLAND 4-8 Ace Place, Kingsland +64 9 309 9109

600 HOROI CABINET

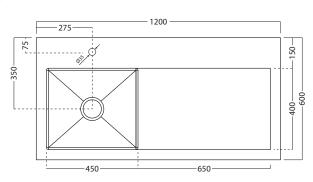


DESCRIPTION

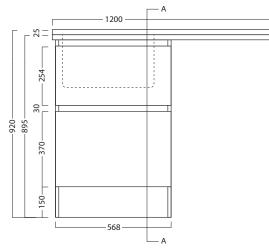
600 Laundry Cabinet, Horoi Stainless Steel Top, 2 Drawers, Timber Veneer

TECHNICAL DRAWINGS

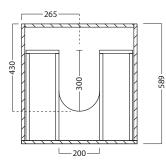
Тор



Front



Top Section of Drawer



NOTES

Drawing indicates the technical measurement only and is not a reflection of how the unit will look. Sizes approximate. All drawings in millimeters. Drawings not to scale.



BATHCO.CO.NZ info@smail.co.nz Feb 2019 **CHRISTCHURCH** 86 Wigram Road, Wigram +64 3 343 0969

AUCKLAND 4-8 Ace Place, Kingsland +64 9 309 9109

PRODUCT CODE LUS60ST

Side Section AA

