



## DESCRIPTION

600 Laundry Cabinet, 2 Drawers, Timber Veneer




## PRODUCT CODE

LUA60T

### FEATURES

- Dimensions W 600mm x H 897mm x D 600mm
- Available in White, Timber Veneer\*, or your choice of paint colour^ (surcharge applies).
- Kordura tops 25mm thick, available in White, or coloured Kordura tops (10% surcharge applies).
- Unit comes with a tub, cabinet and soft-close drawers.
- Pair it with a Lancashire, Stainless Steel, or Inset tub (surcharges applies).
- Overhang options also available in left-, right-hand or both side. Custom size available upon request (surcharges applies).
- Our Timber Veneer finishes are 100% natural, so each have variations in grain and colour. All come stained and sealed with a protective UV finish.



### PAINT / TIMBER VENEER FINISHES\*

Marble

#### NOTES

\*Non-stock item. \*\*10% surcharge applies for coloured Kordura tops. ^15% surcharge applies for custom paint colour, 25% for metallic and black gloss. Tapholes do not come predrilled – this is the responsibility of the installer, and can be cut with a hole saw. See reverse page for technical drawings.



BATHCO.CO.NZ info@smail.co.nz NOV 2018 CHRISTCHURCH 86 Wigram Road, Wigram +64 3 343 0969

AUCKLAND 4-8 Ace Place, Kingsland +64 9 309 9109



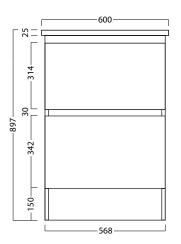
**DESCRIPTION** 600 Laundry Cabinet, 2 Drawers, Timber Veneer



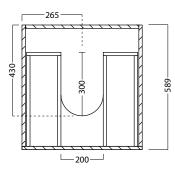
### PRODUCT CODE LUA60T

**TECHNICAL DRAWINGS** 





Top Section of Drawer



## NOTES

Drawing indicates the technical measurement only and is not a reflection of how the unit will look. Sizes approximate. All drawings in millimeters. Drawings not to scale.



BATHCO.CO.NZ info@smail.co.nz NOV 2018 **CHRISTCHURCH** 86 Wigram Road, Wigram +64 3 343 0969

AUCKLAND 4-8 Ace Place, Kingsland +64 9 309 9109

# Side Section

