# CLEAR 6 INFOLD /



DESCRIPTION PRODUCT CODE

Clear 6 Infold Shower Package - 900mm



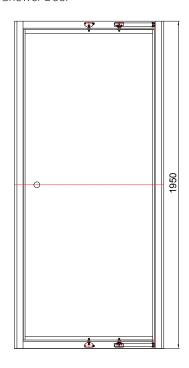



### **FEATURES**

- Dimensions W910 x H1985 x D910mm
- Package includes shower door, side panel, 2-sided acrylic wall liner, shower tray with 2 premoulded upstands (Z1409), easy clean waste and glue pack.
- Door Entry W695mm
- · Satin silver chrome finish frame with clear glass.
- 30mm adjustment for easy fitting per panel.
  Adjustment: 860 890mm.
- · Infold door with reversible design for left or right opening.
- 6mm toughened safety glass with 3M Ultimate Glass Protection System.
- Power Showerproof all shower screens and panels are laminated and treated to ensure the screen will not go damp or discolour, provides daily easy cleaning.

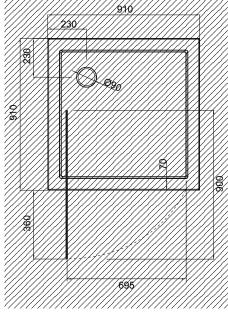
## **TECHNICAL DRAWINGS**

Shower Door



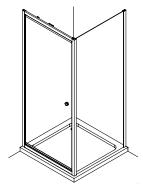






### Side Panel





## NOTES

Acrylic wall liners are custom-made and are supplied after wall-to-wall GIB measurements have been provided. Drawing indicates the technical measurement only and is not a reflection of how the unit will look. Sizes are nominal only, allow ±10mm for all measurements. All drawings in millimeters. Drawings not to scale. March 2022.