EDEN /



DESCRIPTION

Eden 1010, 2 Drawers Wall-Hung Vanity

PRODUCT CODE

EDN101D2WHSS / EDN101D2WHSSCC



Dimensions W 1010 x H 610 x D 465 (mm)

Finishes Matte White or Matte Custom Colour Paint.

Top White Kordura (Matte)

Basin Choice of Basin

Handle Choice of Aspect or Arc Handle

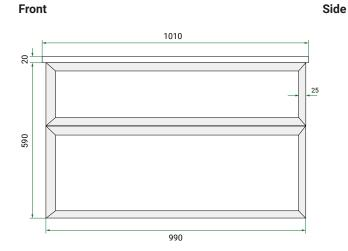
Origin New Zealand made cabinetry.

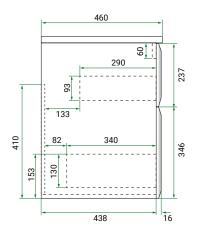
Features • Bevelled edge design.


- 2 Drawer with soft-close & Aspect or Arc Handle.
- Ceramic top with gently sloping intergrated basin
- The paint used on our products is polyurethane or

UV based.

TECHNICAL DRAWINGS







NOTES

*Additional Cost. Accessories not included. Drawing indicates the technical measurement only and is not a reflection of how the product will look. Sizes are nominal only. All drawings in millimeters. Drawings not to scale. May 2025.