


DESCRIPTION

Burlington®
PRODUCT CODE

ENGM600

English Classic 565 Mirror Unit – 2 Doors, Matte English White



FEATURES

- Dimensions W565 x H750 x D120mm
- Available in matte English White or in your choice of matte or satin paint colour^.
- The paint used on our products is polyurethane or UV based. It is five times harder and more durable than lacquer finishes.
- Mirror Units can be joined together to suit larger sizes.
- Matches perfectly with our English Classic vanities & Burlington accessories range.

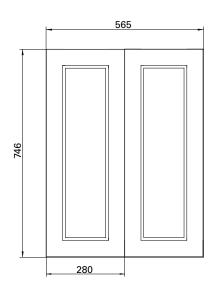
PAINT FINISH*

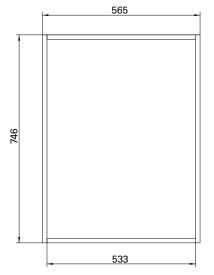


TECHNICAL DRAWINGS

or Satin Paint^

Front Inside





NOTES

*Non-stock item. ^15% surcharge applies on custom matt paint colour, 25% for matt black. Excludes accessories. Drawing indicates the technical measurement only and is not a reflection of how the unit will look. Sizes are nominal only. All drawings in millimeters. August 2019.