# 600 LAUNDRY

### DESCRIPTION

600 Laundry Cabinet + 1200 Overhang - Left / Right / Centre



#### PRODUCT CODE

ACL180L / ACL180R / ACL180C



**TECHNICAL DRAWINGS** See reverse.

#### FEATURES

- Dimensions W 1800 x H 600 x D 25mm
- Top overhang is an optional add on and can only be purchased with Laundry Cabinets.
- Our Kordura top is 25mm thick, extremely durable, hard yet soft to feel. It is nonporous so is easily maintained and very hygienic.
- Available left or right-hand side.
- Custom fit tops available on request: We can cut to fit up to 3600mm, depth 600mm.

#### NOTES

• \*Non-stock item. • For basin options refer to the Laundry catalogue or website.

**KORDURA TOPS** • 10% surcharge applies for coloured Kordura tops (excludes White) • Tapholes do not come pre-drilled – this is the responsibility of the installer, and can be cut with a hole saw, jigsaw or router. November 2019.



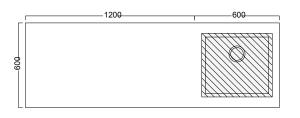
#### DESCRIPTION

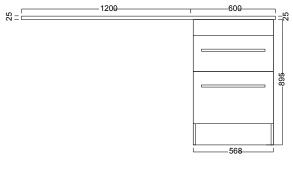
600 Laundry Cabinet + 1200 Overhang - Left / Right / Centre

#### **TECHNICAL DRAWINGS**

#### 1200 OVERHANG - Left (ACL180L)

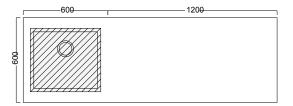
Тор





#### 1200 OVERHANG - Right (ACL180R)

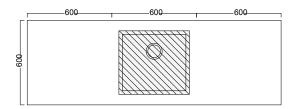
Тор

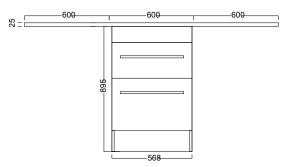


## 1200 -600 S 895 -568

1200 OVERHANG - Centre (ACL180C)

Тор





#### NOTES

Drawing indicates the technical measurement only and is not a reflection of how the unit will look. Sizes are nominal only. All drawings in millimetres. Drawings not to scale.



ACL180L / ACL180R / ACL180C

PRODUCT CODE

Front

Front

Front