\ 600 LAUNDRY



DESCRIPTION PRODUCT CODE

600 Laundry Cabinet + 600 Overhang - Left / Right

ACL120L / ACL120R



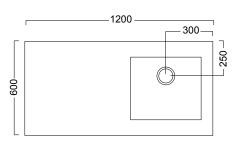
FEATURES

- Dimensions W 1200 x H 600 x D 25mm
- Top overhang is an optional add on and can only be purchased with Laundry Cabinets.
- Our Kordura top is 25mm thick, extremely durable, hard yet soft to feel. It is non-porous so is easily maintained and very hygienic.
- Available left or right-hand side.
- Custom fit tops available on request: We can cut to fit up to 3600mm, depth 600mm.

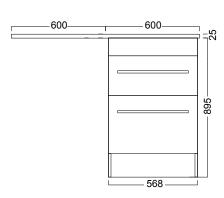
TECHNICAL DRAWINGS

600 OVERHANG - Left (ACL120L)

Top

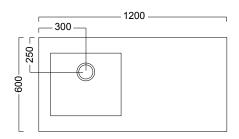


Front

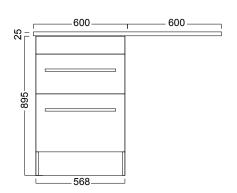


600 OVERHANG - Right (ACL120R)

Тор



Front



NOTES

 \bullet *Non-stock item. \bullet For basin options refer to the Laundry catalogue or website.

KORDURA TOPS • 10% surcharge applies for coloured Kordura tops (excludes White) • Tapholes do not come pre-drilled – this is the responsibility of the installer, and can be cut with a hole saw, jigsaw or router. November 2019.