Mirror Unit /



DESCRIPTION

750 - 2 Doors, 2 Glass Shelves

PRODUCT CODE

M75 / M75T



FEATURES

- Dimensions W 730 x H 750 x D 120mm
- · Available in White Paint or Timber Effect Melamine finishes.
- White Paint The paint used on our products is polyurethane or UV based. It is five times harder and more durable than lacquer finishes.
- Timber Effect Melamine Our wood grain melamine is a lowpressure laminate.
- · NZ-made cabinetry with reversible door options.
- · Finger pull, handleless door fronts >
- Lighting options also available at an additional cost.



FINISHES

White Paint / Timber Effect Melamine



Please see reverse for technical drawings and measurements.

NOTES

See our website for product prices. Drawing indicates the technical measurement only and is not a reflection of how the product will look. Sizes are nominal only. All drawings in millimeters. Drawings not to scale. June 2021.

Mirror Unit /



DESCRIPTION

750 - 2 Doors, 2 Glass Shelves

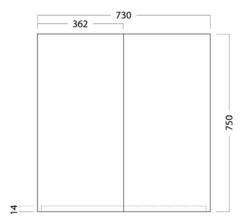
PRODUCT CODE M75 / M75T

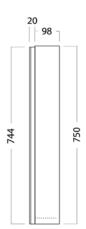
TECHNICAL DRAWINGS

Top

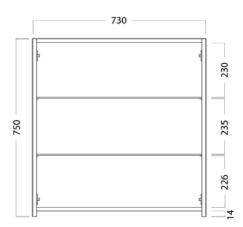


Front Side Section





Inside



NOTES

Drawing indicates the technical measurement only and is not a reflection of how the unit will look. Sizes are nominal only. All drawings in millimeters. Drawings not to scale. June 2021.