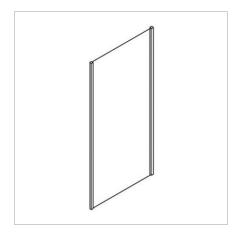
## CLEAR 6 INFOLD /



DESCRIPTION PRODUCT CODE

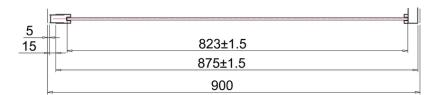
Clear 6 Side Panel - 900mm

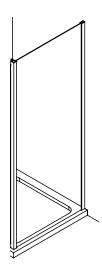
2A1.1456



## **FEATURES**

- Dimensions W875 x H1950mm
- · Satin silver chrome finish frame with clear glass.
- 6mm toughened safety glass with 3M Ultimate Glass Protection System.
- Power Showerproof all shower screens and panels are laminated and treated to ensure the screen will not go damp or discolour, provides daily easy cleaning.
- · To be fitted with Clear 6 Infold Shower door.
- · Adjustment: 875 890mm.
- · Reversible design.





## **NOTES**

Acrylic wall liners and upstands are custom-made and are supplied after wall-to-wall GIB measurements have been provided. Drawing indicates the technical measurement only and is not a reflection of how the unit will look. Sizes are nominal only. All drawings in millimeters. Drawings not to scale. March 2022.